Describing Motion with Velocity-Time Graphs

Read from Lesson 4 of the 1-D Kinematics chapter at The Physics Classroom:

http://www.physicsclassroom.com/Class/1DKin/U1L4a.html http://www.physicsclassroom.com/Class/1DKin/U1L4b.html http://www.physicsclassroom.com/Class/1DKin/U1L4c.html http://www.physicsclassroom.com/Class/1DKin/U1L4d.html

MOP Connection:

Kinematic Graphing: sublevels 5-8 (and some of sublevels 9-11)


Motion can be described using words, diagrams, numerical information, equations, and graphs. Describing motion with graphs involves representing how a quantity such as the object's velocity = changes with respect to the time. The key to using velocity-time graphs is knowing that the slope of a velocity-time graph represents the object's acceleration and the area represents the displacement.

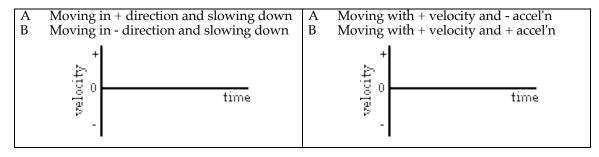
Review:

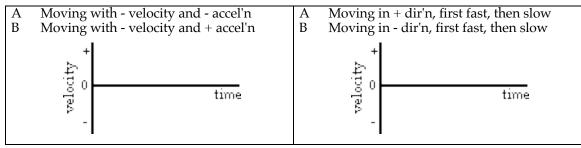
- 1. Categorize the following motions as being either examples of + or acceleration.
 - a. Moving in the + direction and speeding up (getting faster)
 - b. Moving in the + direction and slowing down (getting slower)
 - c. Moving in the direction and speeding up (getting faster)
 - d. Moving in the direction and slowing down (getting slower)

Interpreting Velocity-Graphs

2. On the graphs below, draw two lines/curves to represent the given verbal descriptions; label the lines/curves as A or B.

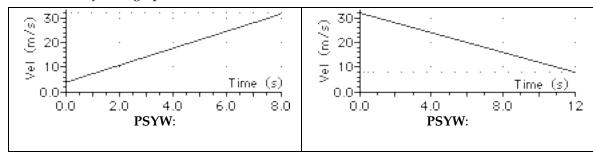






1-D Kinematics

3. Use the velocity-time graphs below to determine the acceleration. **PSYW**

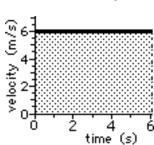


4. The area under the line of a velocity-time graph can be calculated using simple rectangle and triangle equations. The graphs below are examples:

If the area under the line forms a ...

... **rectangle**, then use

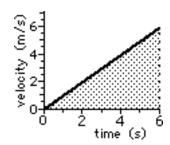
area = base*height



A = (6 m/s)*(6 s) = 36 m

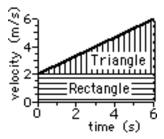
... **triangle**, then use

area = 0.5 * base*height



A = 0.5 * (6 m/s)*(6 s) = 18 m

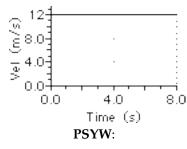
... **trapezoid**, then make it into a rectangle + triangle and add the two areas.

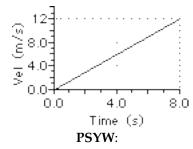


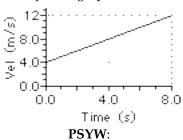
 $A_{total} = A_{rectangle} + A_{triangle}$

$$A_{total} = (2m/s)*(6 s) + 0.5 * (4 m/s) * (6 s) = 24 m$$

Find the displacement of the objects represented by the following velocity-time graphs.







5. For the following pos-time graphs, determine the corresponding shape of the vel-time graph.

